

A Publication of CR Foundation[®] • 3707 N. Canyon Rd, Bldg 7, Provo UT 84604 • 801-226-2121 • www.CliniciansReport.org

Class II Resins: Nanofill Brands as Group Show Best Performance

Gordon's Clinical Bottom Line: Class II resin-based composite restorations remain the most placed restorative material in developed countries. Although these routine restorations are relatively difficult to place properly, they generate only minimal revenue for practices. In spite of this, patients expect these posterior restorations to last many years. Are composite brands equal in their ability to serve? What are the most frequent types of failures? Can longevity be improved? TRAC Research, the long-term studies division of CR, has performed a clinical comparative study to try to answer these questions for you.

TRAC RESEARCH^R In CR/CRA's 37-year history of controlled clinical trials now involving over 100 different brands of resin-based composites, the nanofill resin brands tested showed best performance yet recorded at three years of service. Brand names of the three top performers are Venus Diamond, Esthet.X HD, and Herculite Ultra (see images to right). This report shows results from this important study.



Venus Diamond (Kulzer)

1. METHODS: Practice-Based Controlled Clinical Trial

55 dentists from 24 U.S. states and Canada placed 386 large Class II restorations in molars in 198 patients. Performance was monitored annually using visual direct grading under 2-3x magnification clinically and indirect grading using high resolution dies at 10x, scanning electron microscope images, and full-color clinical images in the laboratory. 12 characteristics were graded, and grades were statistically analyzed by an off-site independent statistician's group to determine if performance differed from the Heliomolar control. Characteristics graded were: • Sensitivity duration

- Caries • Chips and breaks
- Cracks • Color match
- Endodontic need • Interproximal contacts
- Margin adaptation
 - Surface smoothness • Post-op sensitivity
- Wear of opposing dentition
 - Wear of test material

2. DURABILITY: Ranking by problems that cause replacement (cracks, chips, large breaks, and surface degradation)

Many Class II resin restorations continue to serve even after they pass optimal condition. However, once they exhibit cracking and/or chips in critical locations, breaks involving 1/4 or more of the restoration, and/or severe surface crumbling, they become compromised to the point that replacement is necessary. In this study, material performance was ultimately ranked by the criteria that cause replacement since durability in posterior restorations is of primary importance to patients. Below is the listing of brands studied in order of frequency of occurrence of problems causing replacement.

Table 1: Repeated measures comparison of cracks, chips, large breaks, and surface degradation over 3 years						
Brand Name	Estimated Mean (score 1 best)					
Venus Diamond	1.762					
Esthet.X HD	1.838		Brand names connected by a vertical solid bar are not statistically different from each other.			
Herculite Ultra	1.913					
Heliomolar* <i>(study control)</i>	3.036	Т	from each other.			
Filtek Supreme Plus	3.062	T	Bonferroni Multiple Comparisons			
Clearfil Majesty	3.170	T	were used.			
N'Durance	3.280	T	*Heliomolar (study control) is a microfill			
Empress Direct	3.973		1			

Summary of Table 1 at left: Venus Diamond, Esthet.X HD, and Herculite Ultra were similar to each other and statistically superior to the other five materials in having the least problems with cracks, chips, large breaks, and surface degradation. Venus Diamond and Esthet.X HD best tolerated clinical problems and patient's habits. Herculite Ultra had the best combination of strength plus surface smoothness. The other five materials served well also, showing performance statistically the same as the study control, Heliomolar (a microfill), which has remained on the world market for over 30 years due to its reliable clinical performance. Based on results from this study, Empress Direct would serve best as an anterior restorative with its beautiful colors and smooth surface.

3. IMPROVEMENTS: Past problems *not seen* with formulations in this study

- A. Wear. Past generations of Class II resins have shown loss of surface material described as wear. This was not exhibited by any of the eight materials in this study. All wore less or about the same as current generation Heliomolar, the microfill resin study control. (See Table 2 at right for quantitative wear measurements.)
- B. Post-op sensitivity, open contacts, and caries reported in many past studies published internationally were not problems in this study. Newer techniques and products such as tooth preparation disinfection using 5% glutaraldehyde-35% HEMA (See Clinicians Report, Nov. 2009, page 1) and accessories for establishing contacts (See Clinicians Report, April 2009, page 2) assisted in solving these problems.
- C. Surface Roughness. In all three years, Heliomolar, N'Durance, and Empress Direct had significantly smoother surfaces on average than most of the other materials. The roughest surfaces noted were with Clearfil Majesty and Venus Diamond, but they were noticeably smoother than past generation formulations. (See images on following page.) Current generation is Filtek Supreme Ultra *

Table 2: Quantitative wear measured by occlusal mapping of restoration surfaces at initial placement and after 3 vears of service


Brand Name	Mean Wear Over 3 Years (µm)		
Filtek Supreme Plus \star	62		
Clearfil Majesty	63		
Herculite Ultra	75	tes not erent	
Empress Direct	83	cate. 'iffer	
Esthet.X HD	89	indi Ily a	
Venus Diamond	91	bar stica	
Heliomolar <i>(study control)</i>	94	olid statis	
N'Durance	108	S ~	

Page 2


Class II Resins: Nanofill Brands as Group Show Best Performance Yet (Continued from page 1)

Figure 2: Scanning electron microscope images of representative brands of restoration surfaces in this study after 1 year of service intraorally






Herculite Ultra nano hybrid



Esthet.X HD nano hybrid



Venus Diamond nano hybrid 1000x

Clearfil Majesty nano hybrid

4. CLINICAL ERRORS: Two common errors that shorten Class II restoration life

- A. Non-rounding of marginal ridges leads to chips that often compromise proximal contacts.
- **B. Heavy localized occlusion** is not tolerated well by *any category* of current dental restorative materials. CR suggests checking occlusion at recare appointments, in addition to immediately after placement, to monitor occlusion as teeth shift. A future report will address special software/ hardware that may help with this problem (*e.g., T-Scan by Tekscan*).

TRAC Conclusions:

This three-year practice-based controlled clinical trial of eight Class II resin-based composite materials showed clinically acceptable service of all materials tested, with Venus Diamond and Esthet.X HD best able to overcome clinical problems and patient habits and Herculite Ultra demonstrating the best combination of strength and surface smoothness over time. Some of the brands have been modified since the initiation of this study.

What is CR?

WHY CR?

CR was founded in 1976 by clinicians who believed practitioners could confirm efficacy and clinical usefulness of new products and avoid both the experimentation on patients and failures in the closet. With this purpose in mind, CR was organized as a unique volunteer purpose of testing all types of dental products and disseminating results to colleagues throughout the world.

WHO FUNDS CR?

Research funds come from subscriptions to the *Gordon J. Christensen Clinicians Report*[®]. Revenue from CR's "Dentistry Update[®]" courses support payroll for nonclinical staff. All Clinical Evaluators volunteer their time and expertise. CR is a nonprofit, educational research institute. It is not owned in whole or in part by any individual, family, or group of investors. This system, free of outside funding, was designed to keep CR's research objective and candid.

HOW DOES CR FUNCTION?

Each year, CR tests in excess of 750 different product brands, performing about 20,000 field evaluations. CR tests all types of dental products, including materials, devices, and equipment, plus techniques. Worldwide, products are purchased from distributors, secured from companies, and sent to CR by clinicians, inventors, and patients. There is no charge to companies for product evaluations. Testing combines the efforts of 450 clinicians in 19 countries who volunteer their time and expertise, and 40 on-site scientists, engineers, and support staff. Products are subjected to at least two levels of CR's unique three-tiered evaluation process that consists of:

- Clinical field trials where new products are incorporated into routine use in a variety of dental practices and compared by clinicians to products and methods they use routinely.
- 2. Controlled clinical tests where new products are used and compared under rigorously controlled conditions, and patients are paid for their time as study participants.
- 3. Laboratory tests where physical and chemical properties of new products are compared to standard products.

THE PROBLEM WITH NEW DENTAL PRODUCTS.

New dental products have always presented a challenge to clinicians because, with little more than promotional information to guide them, they must judge between those that are new and better, and those that are just new. Due to the industry's keen competition and rush to be first on the market, clinicians and their patients often become test data for new products.

Every clinician has, at one time or another, become a victim of this system. All own new products that did not meet expectations, but are stored in hope of some unknown future use, or thrown away at a considerable loss. To help clinicians make educated product purchases, CR tests

new dental products and reports the results to the profession.



Clinical Success is the Final Test

Clinicians Report[®] a Publication of CR Foundation[®] 3707 N Canyon Road, Building 7, Provo UT 84604 Phone: 801-226-2121 • Fax: 801-226-4726 CR@CliniciansReport.org • www.CliniciansReport.org

CRA Foundation[®] changed its name to CR Foundation[®] in 2008.

Products evaluated by CR Foundation® (CR®) and reported in *Gordon J. Christensen CLINICIANS REPORT*® have been selected on the basis of merit from hundreds of products under evaluation. CR® conducts research at three levels: (1) Multiple-user field evaluations, (2) Controlled long-term clinical research, and (3) Basic science laboratory research. Over 400 clinical field evaluators are located throughout the world and 40 full-time employees work at the institute. A product must meet at least one of the following standards to be reported in this publication: (1) Innovative and new on the market; (2) Less expensive, but meets the use standards; (3) Unrecognized, valuable classic; or (4) Superior to others in its broad classification. Your results may differ from CR Evaluators or other researchers on any product because of differences in preferences, techniques, batches of products, and environments. CR Foundation® is a tax-exempt, non-profit education and research organization which uses a unique volunteer structure to produce objective, factual data. All proceeds are used to support the work of CR Foundation®. ©2017 This report or portions thereof may not be duplicated without permission of CR Foundation®. Annual English language subscription \$199 worldwide, plus GST Canada subscriptions. Single issue \$18 each. See www.CliniciansReport.org for subscription information.